





ON







FLCOM

COMMANDING GENERAL MG Ken Kamper



eal-Life Solutions for Successful Army

-

nce



COMMAND SERGEANT MAJOR CSM Stephen A. Burnley





Sill.ArmyMWR.com (580) 442-4916



## TODAY, THE FIELD ARTILLERY IS JOINED BY THE AIR DEFENSE ARTILLERY AND ELECTRONIC WARFARE BRANCHES AS PART OF THE FIRES CENTER OF EXCELLENCE

# CONNECT WITH YOUR COMMUNITY











Table of Contents **5** WELCOME CENTER WELCOME ARMY FAMILY AND FRIENDS!

- 6 LODGING IHG / STAY AMERICA
- S TRANSIT (Airport, BUS/TAXI) Lawton Municipal Airport Ground Transportation
- 10 ARMY COMMUNITY SERVICE ACS Services / Lending Closet
- **MILITARY PERSONNEL DIVISION** New incoming Solder
- **18** EMPLOYMENT AND EDUCATION
- 20 HOUSING Housing Services Office
- **23** FORT SILL School Support Services
- Family and MWR Directory by Agency



Stay up to date on upcoming Family & MWR events and programs by following us on your favorite social media sites or visit our website at *SILL.ARMYMWR.COM*.







@FORTSILLMWR

## **Emergency** Numbers

### POLICE - FIRE - AMBULANCE: DIAL 911

Military Police Desk: (580) 442-2103 Reynolds Army Health Clinic: (580) 558-2778 Post Operator: (580) 442-8111 Post Staff Duty: (580) 442-3103 Fire Station 1: (580) 442-4905 Fire Station 2: (580) 442-5314 Fire Station 3: (580) 442-4644 Fire Station 4: (580) 442-4005 American Red Cross: (580) 442-2426 Poison Control Center: (800) 222-1222 Military One Source: (800) 342-9647 National Suicide Prevention Hotline: (800) 273-8255 **Domestic Abuse Victim Advocate:** (580) 574-0871 Sexual Harassment Assault Response **Prevention (SHARP):** 

(580) 917-4277

# ★ W E L C O M E ★ ARMY FAMILY AND FRIENDS!

Please see the following information regarding gate information, local hotels, airport, and ground transportation information.

### **GATE INFORMATION:**

VCC Visitor Control Center T6701 Sheridan Road Fort Sill, OK 73503 (580) 442-9603/9605 0600-2100 Mon - Sun usarmy.sill-imcom-central.mbx.fortsill-visitor-control-center@mail.mil

ort Sill is a 'closed' post. In order to gain access you must show a valid Military Identification Card. Visitors without a military ID must complete a Fort Sill Form 118 and go to the Fort Sill Visitor Control Center to request access to Fort Sill.

When the VCC is closed, passes to gain entry to Fort Sill can be obtained at Key

West Gate and Bentley Gate Sheridan Road.

### Who Needs a Pass?

- •All adults who do not have a DODapproved identification card.
- •All vehicle drivers who are 16 or 17 years of age.
- •Veterans who do not have a DODapproved identification card. The V.A.issued identification card no longer meets the criteria for installation access.

Installation access cards from other DOD installations for example: Tinker Air Force Base, Sheppard Air Force Base, Fort Hood do not meet the criteria for installation access. Fort Sill has a "stand alone" installation access process and does not share information with other DOD installations. If you have a question about whether or not you need a pass card to gain access to Fort Sill, call the Visitor's Control Center at 580-442-9602/9603 or email your question to Fort Sill at this email address: usarmy.sill.imcom-central.mbx. fort-sill-visitor-control-center@mail.mil

- •Key Gate East (I-44 E) Artillery Training Center 6000 Area Open Monday through Friday 4:30 a.m. to I p.m.
- •Scott Gate (Fort Sill Blvd) Open every day 5 a.m. to 9 p.m.
- •Bentley Gate (Sheridan Road) Open 24/7
- •Gate 6 (52d Street) Open Monday through Friday 4:30 a.m. to 1 p.m.
- •Apache Gate Open Monday through Friday 5 a.m. to 7 p.m. and Saturday 6 a.m. to 2 p.m. Closed Sundays & Federal Holidays.





# THE RIGHT PLACE TO STAY IS RIGHT ON POST

IHG® Army Hotels on Fort Sill, as part of the global family of IHG hotels, is committed to enhancing the guest experience by providing evolved cleanliness standards with IHG's Way of Clean. Our guests can expect to see these new procedures throughout the hotel, including:

- Reception: touchless transactions, sanitized key-cards, front desk screens
- Public spaces and facilities: additional cleaning of high-touch surfaces and best practices for common areas
- Guest rooms: reduction of high-touch items, new laundry protocols and use of electrostatic technology
- Food and beverage: new standards and service approach to food delivery

So, in addition to a convenient and comfortable stay, you can rest assured your health and safety are our top priority. Find out more about our enhanced protocols and make reservations at www.ihgarmyhotels.com

IHG Army Hotels on Fort Sill 5676 Ferguson Rd, Fort Sill, OK 73503 580-355-4475



CANDLEWOOD

STAYBRIDGE



SPECIAL: \$299/1st Week



# come stay awhile

Our hotels provide a safe, comfortable and friendly place to stay at a price that makes sense. It's the perfect place to feel at home, when you're away from home.

Fully equipped kitchens

Our in-room kitchens feature a full-size fridge, stove top, and microwave. Coffee maker, toaster, cookware, dishes and utensils are all available upon request.

Free grab-and go breakfast

Jump start your day with a mulfin and some hot coffee.

- Free wi-fi in every room
  Stay connected with work, family and friends.
- On-site laundry facilities

/ TVs with premium cable channels

- New fresh bedding, pillows and upgraded lighting
- All utilities included: electricity, heat, air, water, cable
- No monthly lease or security deposit required
- Pet friendly rooms available
- NO Lease



940 NW 38<sup>th</sup> Street Lawton, OK 73507 (580) 354-9906 LAW2@ExtendedStay.com

ExtendedStayAmerica.com + 1-800-EXT-STAY



# Lawton Municipal Airport

### **Arrival Lawton Municipal Airport**

### 3401 SW 11th Street Lawton, OK 73501

here is a military representative at the Lawton Municipal Airport from 4:30 a.m. until the last flight arrives, usually about 10:30 p.m. Upon arrival at the airport, you may want to stop by the military desk and request a Fort Sill Guide booklet and a Map. The booklet contains information, a phone directory, and Fort Sill/Lawton maps. The map also contains information, the Lawton map on one side and Fort Sill map on the other side.

If you drive from the Lawton Municipal Airport to Fort Sill, once you leave the airport you will come to a stop sign at 11th Street. Turn left on 11th Street and remain on it; It will become Fort Sill Boulevard that will lead you directly to the installation through Scott Gate. The distance from the Lawton Municipal Airport to Fort Sill is about 5 miles. You and your dependents will need a military ID card to gain access on post. Security



personnel stationed at the gates should provide additional assistance and will direct you to the Lodging, Officer in Charge (OIC) after working hours, or the Welcome Center, depending on your orders, time of arrival, rank, and marital status. It is not recommend that you fly to Oklahoma City Will Rogers World Airport, unless you are planning to rent a car at the Will Rogers World Airport in Oklahoma City to drive to Fort Sill. There is no public transportation to Fort Sill from OK City, unless you use the Greyhound Bus, for which you will need to check their schedule and stops, and purchase the bus ticket.

### Driving from Oklahoma City Will Rogers World Airport

If you drive from Oklahoma City Will Rogers World Airport, as you exit the terminal building, you will be on Meridian Road northbound. In approximately 1.5 miles, you will come to Airport Road. You should get on it eastbound. At the intersection of Interstate 44 (I-44), exit south on I-44, at which time you will be on Mile Marker 116. (Be ready to pay 2 tolls during your drive from OK City - will need \$2.75 to cover for both.) Remain on I-44 for the next 80 miles or so until you see the signs for "Key Gate", and exit on Key Gate, mile marker 41.

# **Ground Transportation**



### **BUS/TAXI**

The only cab service allowed to enter Fort Sill is AmeriCab Company. If you have no one to bring you to Fort Sill to process in, usually AmeriCab usually parked in front of the airport where you can easily flag one, or you may want to make use of the public phone to call AmeriCab 580-355-5555. The average cost for the taxi from the Lawton Municipal Airport to Fort Sill is \$10.00 for one person and \$2.00 for each additional person using the cab, prices are subject to change without prior notice.

### LATS! (Lawton Area Transit System)

Clean, Safe, Affordable Transportation in Lawton, OK

For over a decade, the Lawton Areas Transit System (LATS) has been the premier transportation system for the residents of Lawton, OK. With fixed route bus transportation, para-transit and charter bus options, LATS is the safe and affordable solution when you or loved ones need to get somewhere.



#### Fares

#### Air Alert Fare - 1/2 OFF regular price

Adults 18 and over \$1.50
Students ages 6-17 \$1.00
Children 5 and under (accompanied by a
paying passenger) FREE
Medicare, seniors, & disabled persons (with
LATS photo ID) \$.075
Transfers (to complete a one-way trip) FREE

Our fixed route system operates each hour, Monday-Friday, 6:00 a.m. - 7:00 p.m. \* Ask the operator for a transfer to complete your one-way trip. Transfers are valid for 45 minutes from the time/ date stamp. Medicare cardholders, seniors (62 and older), and persons with disabilities can apply for their photo identification card at the LATS office located at 611 SW Bishop Road. Present your Medicare card for the medicare discount, proof of age for senior discount, or complete an application regarding disability for discount.\*



### **LATS Fort Sill Shuttle**

All who want to book a trip on the Fort Sill Shuttle need to call the LATS office at (580)248-5252. Ext 2. Each ride is \$1.50 and passengers will pay once on board the vehicle. Fort Sill shuttle hours are the same as the fixed route.

Passengers going to Fort Sill will use the Downtown Transfer Center and travel to their destination on Fort Sill. Passengers will need to call LATS to schedule this trip. Passengers may schedule a pickup to 2(two) hours before their pickup.

Passengers wanting to go from Fort Sill to Lawton will be picked up from their location on Fort Sill and dropped off at the Downtown Transfer Center Passengers may schedule a pickup 2 (two) hours before their pickup. If you need to transfer to the fixed route just ask the driver for a transfer ticket



### **Community Information Services**

- · Assessment, Referral, and Follow-up
- Employment Assistance Coordination for Military Spouses
- Relocation Assistance, Newcomers Orientation, Welcome Packets, and Lending Closet

### **Exceptional Family Member Support**

- Support Groups
- Systems Navigation
- Compassionate Reassignment Support

### **Family Advocacy**

- Healthy Relationship Education
- New Parent Support Activities
- Domestic Abuse Victim Advocacy

### **Financial Readiness**

- Financial Education
- Personal Financial Counseling
- Army Emergency Relief

### Survivor Outreach Services

- Gold Star Family Support
- Financial Counseling
- Fort Sill Hall of Remembrance

### Non Medical Counseling


- Military Family Life Counselors
- Confidential Counseling on Life Issues such as Stress, Grief, Work/Life Balance, and Relationships



(580) 442-4916 Sill.ArmyMWR.com











# LENDING CLOSET

### Just getting here or getting ready to leave?

Borrow basic household items for FREE for 30 days! Call to make an appointment at (580) 442-4916 for Curbside Pickup. Bring orders & ID card to checkout items.

> **Baking Pans** Coffee Maker Blender Crock Pot Toaster Tea Kettle Folding Tables & Chairs **Sleeping Mats & Cots** Vacuum Cleaner **Toddler Strollers** Porta Crib Iron & Ironing Board Alarm Clock Hand Mixer **Broom & Dustpan Booster Dining Chair**

### Hospitality Kit

Pots & Pans Eating & Cooking Utensils Dishes & Mixing Bowls Measuring Cups & Spoons



Sill.ArmyMWR.com (580) 442-4916

# ONESOURCE



### Plan My Move: Great PCS Moving Tasks and Tips

If you've received new orders, it's time to fire up a powerful tool that can help you take charge and master your move. Plan My Move is an online moving tool that simplifies the moving process, breaking it down into clear, manageable steps for both experienced and first-time movers, as well as family members and loved ones. This Department of Defense relocation tool provides details about housing, transportation, finances, family and more.

Plan My Move will put you and your family in charge of a smooth relocation to your new duty assignment. Your installation's relocation professionals can help you plan for a successful move.

#### Personalized moving task lists and tips

Plan My Move has detailed task lists on the following:

- Family
- Financial
- · Paperwork
- Transportation
- Household goods
- Housing

You can answer a few questions to tailor your task lists to your unique situation. As you provide more details about your upcoming move, your tasks and tips will become more detailed as well. To make this more personal, you have the option to add and delete tasks based on your situation.

• You'll find a searchable directory of installations and services, with websites and maps, phone numbers and email addresses.

• Enter an installation and get fast facts, photos, services, schools and much more — including local community information.

 Compare the cost of living and other statistics between communities. Locate information on local schools.

· Use the home values tool to research real estate prices and trends.

Check them out: Between local relocation specialists, Plan My Move and MilitaryINSTALLATIONS, you'll have the personalized support you need to seize your adventure and master your move.



### https://planmymove.militaryonesource.mil/

# ONESOURCE



### https://planmymove.militaryonesource.mil/

### Welcome to Plan My Move

Plan My Move creates a custom checklist for your move, filled with information about the tasks you need to complete and how to complete them. Your checklist is tailored to the unique needs that you or your family have.

Fill out the information below to start building your custom checklist.

WHAT'S NEW

### Where are you currently stationed?\*

Type the name of your current installation

I CAN'T FIND MY CURRENT INSTALLATION

### Where are you moving to?\*

Type the name of your new installation

I CAN'T FIND MY NEW INSTALLATION

### Who are you?

O Service Member

Family Member/Loved One

BUILD MY CUSTOM CHECKLIST

Log In to View Saved Moves

MILITARY PERSONNEL DIVISION

# NILITARY PERSONNEL SERVICE DIVISION

### **SIGN-IN/OUT PROCESSING**

This topic provides information on check-in, check-out, and transition issues.

Enlisted Soldiers arriving for Basic Training should report to 95th AG BN (Reception), Bldg 2855, Phone: 442-3121.

Advanced Individual Training (AIT) students should report to Building 6007 or 6018, IST BN 78th FA, Phone: 442-5799/2475.

ALC and SLC Students report to Bldg 3662, Phone: 442-2417/3141.

Captains Career Course (CCC) and WOBC/WOAC Students should report to Bldg 730, Snow Hall, Phone: 442-2301. BLOC B Students: students report to A Battery, 1st Battalion 30th Field Artillery, Building 756. In case of emergency, phone 580-442-6700

DCC Officers: report to Bldg 2436 or

Bldg 2429, Phone: 442-5315/3455. USAR/ARNG Soldiers for annual training: contact DPTMS, Phone: 442-3605/2469.

**MOB Individual Augmentees:** contact IOC, Phone: 442-3230/3240/3241.


ALL Others arriving after duty hours report to Housing Division (Altman Hall) Building 5676, Phone: 442-5000.

### **Permanent Party Soldiers**

Upon arrival, all permanently assigned Soldiers report to the Welcome Center (Hartell Hall) at building 4700 Mow-Way Road (Main East entrance under the awning). The Welcome Center reception desk is manned by military personnel and open 24 hours daily. The reception desk personnel then sign Soldiers in from leave, assist with billeting, and brief Soldiers when to return to in-process. Normal Hours of Operation for the In-Out Processing Section is 0730-1630 Monday through Friday, closed Saturdays, Sundays, and Federal holidays. **Points of contact during in-processing are as follow:** Branch Chief (580) 442-5159, Supervisor (580) 442-5122 and Team Leader (580) 442-6119. For driving instructions to this building click "HERE." Map The contact number for the Welcome Center reception desk is 580-442-3217, DSN 639.

Upon arrival at Building 4700, Soldiers must turn-in their DA Form 31 and Permanent Change of Station (PCS) orders.

A 4-day in-processing period is normal at Fort Sill. All new permanently assigned military personnel receive briefings on programs, assistance, and services available on the installation, with attendance at some briefings mandatory. Upon completion of the central inprocessing, Soldiers report to their gaining units.



**Privately Owned Weapons (POW):** Soldiers reporting to Fort Sill due to

a permanent change of station (PCS), MUST register any privately owned weapons with the Police Administrative Branch, building 1649. You must clear through the Police Administrative Branch and request cancellation of firearms registration as part of out-processing.

**Required Documents:** Upon arrival at Building 4700, Soldiers must turn-in the following items:

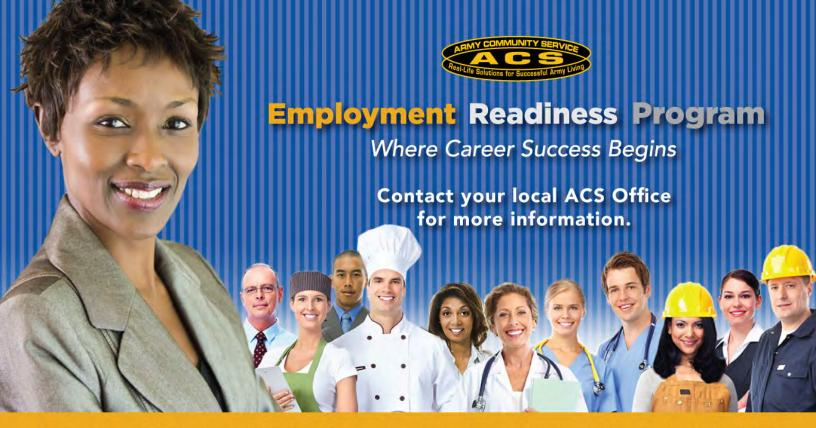
- DA Form 31
- Permanent Change of Station (PCS) Orders

**Permissive TDY (House Hunting):** Permissive TDY (house hunting) must be approved by the losing command prior to arrival at Fort Sill. For those with pre-approved permissive TDY, report to the Housing Services Office, Building 4700, 3rd Floor to have your DA Form 31 stamped with the date of arrival to begin your 10 day house hunting. Soldiers without pre-approved permissive TDY from their losing command must complete in-processing to their gaining unit at Fort Sill and then request permissive TDY through their new commander.

**Installation In-processing:** Installation in-processing is conducted Monday, Wednesday, and Friday for all permanent party Soldiers. SFC through CSM; CW2 through CW5; ILT and above complete in-processing the same day. The majority of processing is conducted in Building 4700 to include ID Cards, Finance, Housing, and ACS. New arrivals are briefed by several agencies on programs, assistance, and services available on the installation. Briefings/training includes the following:

- Housing/Government Quarters
- Fort Sill Credit Union
- Fort Sill National Bank
- MEDDAC (Records pick-up)
- DENTAC
- Finance In-processing (click here to preview DMPO in-processing procedures)
- Travel In-processing

PAGE INTENTIONALLY LEFT BLANK



JOB SEARCH ASSISTANCE • CAREER RESOURCES • REFERRAL SERVICES • TRAINING OPPORTUNITIES

# Army Spouse Employment, Career and Education

### Army Spouse Employment, Career and Education Information

Supporting the employment and development of spouses ultimately contributes to improving quality of life and workforce readiness.

Your gateway to success begins with contacting a career coach with Military One Source that will assist in matching your interest, skills and goals to a career path or visit an Employment Readiness Specialist at your local Army Community Service (ACS).





ULITIZIES THE QR CODE BELOW TO ACCESS ALL THE WEBSITE OPPOSITE.

Employment Opportunities and Career Resources Government Links Home Based Businesses on Garrisons Military Spouse Employment Partnership USA Jobs

(Non-Government, No Endorsement Implied) American Corporate Partners Career One Stop-American Job Centers Hiring Our Heroes Institute for Veterans and Military Families Military Benefits Military Spouse Military Spouse Corporate Career Network Military Transition National Military Family Association, Spouse-Owned Business Operation We Are Here RecruitMilitary - Spouse Resource Center





elcome to Fort Sill, Oklahoma! The Housing Services Office (HSO) staff is here to assist you in locating housing in the surrounding Lawton communities. We can provide you with important information regarding your housing options and the local community to ensure that you have a smooth PCS experience.

Please Remember: All newly assigned personnel are required to contact the

housing office in person for counseling and guidance before entering into any agreement, written lease, or rental/sales contract for off-post housing.

Assistance offered by the local housing office can often save you money and possible later inconveniences should you be unaware of the regulations governing off-post housing. If you have any questions or concerns please feel free to contact one of our HSO Team below at the following phone numbers or email addresses:

Building 4700 Mow-Way Road 3rd Floor Fort Sill, Oklahoma 73503

580-442-5190 580-442-2813 FAX: 580-442-23324 jacqueline.k.king.civ@mail.mil

Thank you, and again''Welcome to Fort Sill''



This photo was taken from Corvias.

### FORT SILL HOUSING SERVICES OFFICE ... FREQUENTLY ASKED QUESTIONS

### Q. I have just arrived to Fort Sill. How do I locate information about available and affordable off-post rentals that are located in a suitable neighborhood?

A. First, visit the Fort Sill Housing Services Office located 4700 Mow Way Road, 3rd floor(Welcome Center) for assistance in finding a rental that meets your needs. You are required to do this before you sign any lease contracts or deposit any funds to secure a rental.

### Q. I have located a prospective rental unit however I have questions regarding some basic health and safety items with the rental unit. Who do I contact for assistance?

A. You should contact the Housing Services Office before you sign a lease agreement. We have qualified staff to assist you with the necessary steps in conducting a walk through inspection.

### Q. I am considering renting a house and the landlord has offered me a discount on my monthly rental fee if I agree to do any required repairs and upgrades to the house myself. Should I accept this arrangement?

A. If you accept this offer, you and the landlord should put everything you

#### agree in writing, i.e.,

what will be fixed and when. You and the landlord must both sign the paper. Keep a copy for your records.

### Q. What is the purpose of a security deposit?

A. A security deposit is money you pay to your prospective landlord to secure the rental unit. It is generally refunded in full to you at the end of the lease agreement, assuming no damages above and beyond fair wear and tear. Ensure that the amount you pay as a "security deposit" is annotated in your lease. You should never plan to use your security deposit as payment for the last month rent. In most cases, the security deposit is returned to you within 30 days of the final termination inspection. The exception being, when there are assessed damages, and repairs must be made to the rental dwelling.

### Q. I have a pet and the Landlord wants a pet deposit.

A. Essentially, pets pose additional liability to the Landlord. If you are a pet owner, you may be asked to pay a honrefundable" pet fee. If you own a pet that is considered an "aggressive breed" you should expect that it will be challenging to find a suitable rental unit due to the associated liability to the Landlord. Most local lease agreements will have a list of the breeds that they are unwilling to accept.

## Q. What if provisions of the lease agreement differ from the law?

A. Any provision which conflicts with a mandatory part of the law is unenforceable.

### Q. I have fulfilled my lease agreement and now I want to vacate. What actions must I take?

A. A written notice, at least 30 days, must be submitted to your landlord. Remember to always provide the Landlord with a forwarding address if you are anticipating a security deposit refund. Always retain a copy of all paperwork for your records.

### Q. How do I terminate my lease agreement when I receive my military orders and invoke the Servicemembers Civil Relief Act (SCRA)?

A. To terminate the lease agreement, the Servicemember must deliver to the lessor/landlord written notice of



termination and a copy of official military orders or a notification, certification, or verification from the Servicemember's commanding officer with respect to the Servicemember's current or future military duty status. Verbal notice is not sufficient. Delivery of the written notice may be accomplished in a number of ways, including hand deliver, private business carrier, or by certified mail with return receipt requested. In all circumstances, the Servicemember should obtain some proof that the lessor/landlord received the written notice and the date upon which receipt occurred. Note: For questions or concerns related to residential leases please seek guidance from your Legal Assistance Office.

### Q. I live off-post on the local economy. How do I file a complaint against my Landlord or Property Manager?

A. The first step is to contact the Landlord or Property Manager and try to resolve the issue. If your Landlord or Property Manager fails to resolve your issue in the allotted time as promised, you can visit with the Fort Sill Housing Services Office at 4700 Mow Way Road, 3RD floor (580) 442-5190. We will assist you in resolving/mediating the potential complaint.

### Basic Housing Allowance (BAH)-OVERVIEW

BAH rates are based on local area rental market data and vary by geographic duty station, pay grade and dependency status. The cost of utilities and renters' insurance is also considered.

BAH is based only on rental properties, not homeownership costs like mortgage payments and property taxes. The goal is that members receive a BAH that is sufficient to live a reasonable distance from a duty station.

### RATES

BAH also includes rate protection. This means, if a member's current BAH rate is less than the previous year, the member receives at least the same amount of BAH as the previous year, provided that the member's duty location, rank and dependency status stays the same. If BAH rates go up, the member will receive the higher BAH rate as long as eligibility is uninterrupted. This ensures that members who have made long-term commitments in the form of a lease or contract are not penalized if the area's housing costs decrease.

#### HOUSING

BAH enables Service members to live off-base comparably to their civilian counterparts. It is not designed to cover all housing costs for all members. Some members may have out-of-pocket expenses, because rates are based on the median cost of rent. A member's actual expenses may be higher or lower based on a member's actual choice of housing and where they live.

Because members are free to make housing choices what best suit their needs, a ember may choose to use all their housing allowance to rent for more expensive housing close to the duty station, or have a longer commute for either a larger or less expensive house in an outlying area.







Connecting Families, Schools & Communities



School Support Services provides Army school-aged youth with educational opportunities, resources and information necessary to achieve academic success. A branch of Child & Youth Services (CYS), School Support Services features School Liaison Officers (SLOs), who help schools, installations and Families work together for student achievement.

SLOs are your best support in the area of education, schools and military transitions.

SLOs are knowledgeable in current education news and policies. They act as the conduit between the school community - including local public school districts, private schools and home school Families - and the installation.

https://installations.militaryonesource.mil/military-installation/fort-sill/education/education

\*\*





## Family and MWR Directory by Agency

All area codes are (580) • (\*) denotes address is 4700 Mow-Way Road

Family and MWR Administration Office\* 442-3113/6472

Fort Sill Conference Center 6045 Sheridan Road 442-3060

LEISURE & RECREATION Better Opportunities for Single Soldiers Program (BOSS)\* 442-6455

Lake Elmer Thomas Recreation Area 7463 Deer Creek Canyon Road (LETRA) 442-5858

Quinette Outdoor Pool 500 Upton Road 442-6435

Nye Library 1640 Randolph Road 442-3806/2048

Outdoor Adventure Center (Recreational Equipment Checkout Center) 2503 Ringgold Rd. 442-0930/3575

Rod & Gun Club 6218 Adams Hill Road 595-1875

FIRES Fitness Center 3290 Crane Road 442-2445/2418

Goldner Fitness Center 3444 Crane Road 442-2740

Rinehart Fitness Center 2730 Bragg Road 442-6652/6712

Honeycutt Fitness Center 921 Randolph Road 442-4670 Adventure Travel\* Welcome Center, North Entrance 250-4040

Recycle Center 3321 Naylor Road 442-5712

Fort Sill Sports Office 3290 Crane Road 442-2489

Twin Oaks Bowling Center 935 Macomb Road 442-2882

Fort Sill Golf Course Pro Shop 1275 Quinette Road 442-5441

SOLDIER & FAMILY PROGRAMS Army Emergency Relief\* 442-4916

Employment Readiness Program\* 442-4916

Exceptional Family Member Program\* 442-6818

Family Advocacy Program\* 442-6458

Financial Counseling/Training\* 442-4916

Lending Closet\* 442-3095/4916

Relocation Readiness\* 442-4916

Survivor Outreach Services (SOS)\* 442-4916 CHILD AND YOUTH SERVICES (CYS) Cooper CDC 4125 Bragg Road

Tincher CDC 4122 Bragg Road 442-2320

558-5734

CYS Central Registration\* 442-3486

School Age Center 6599 Lucas Road 442-2844

School Liaison Officer\* 442-2130

Youth Center/Youth Sports Temporary Address 4123 Bragg Rd. 442-6745

Family Child Care\* 442-4831

#### **DINING & CATERING**

Mulligan's (Inside Fort Sill Golf Club) 1275 Quinette Road 442-5391

Patriot Club/Catering 500 Upton Road 442-5300

Jack Daniel's Lounge at Patriot Club 500 Upton Road 442-6595/5300

Strike Zone (Inside Twin Oaks Bowling Center) 935 Macomb Road 442-2709

Be Strong Food Truck 353-9731